

SCORE BY QUARTERS

| Team | 1st | 2nd | 3rd | 4th | Total |
|------------|-----|-----|-----|-----|-------|
| NIU | 0 | 3 | 0 | 6 | 9 |
| Miami (OH) | 7 | 10 | 0 | 3 | 20 |

SCORING SUMMARY

| Qtr | Time | Scoring Play | V-H |
|-----|-------|---|------|
| 1st | 02:31 | MIA - #2 D.Downing 2 yd rush (#31 D.Dzioban kick), 5-69, 03:05 | 0-7 |
| 2nd | 12:24 | MIA - #31 D.Dzioban 22 yd FG, 7-73, 02:22 | 0-10 |
| 2nd | 03:50 | MIA - #0 R.Virgil 30 yd pass from #11 J.Tracy (#31 D.Dzioban kick), 6-87, 03:01 | 0-17 |
| 2nd | 00:04 | NIU - #92 K.Woodill 47 yd FG, 4-1, 01:41 | 3-17 |
| 4th | 11:51 | NIU - #22 T.Johnson Jr. 2 yd rush (#21 G.Williams pass from #2 E.Hampton failed), 9-61, 04:07 | 9-17 |
| 4th | 02:25 | MIA - #31 D.Dzioban 27 yd FG, 7-16, 03:21 | 9-20 |

TIME DETAILS

Kickoff time: 08:05 PM End of Game: 11:39 PM Total elapsed: 03:34

OFFICIALS

Referee: William Williams Umpire: Roger Day Linesman: Marc Shield Line judge: Frank Spryszak Back judge: William Foltz Field judge: Kendal Smith Side judge: Kenneth Cloud Center judge: Chris La Mange Replay Official: Jason Boykin

WEATHER

Weather: Fog 55 F Wind: West 1 mph





FULL GAME

| RUSHING | | | No. | Ga | in | Loss | Net | TD |) Lç | J | Avg |
|-------------------|---------------|------|------|------|-----|-------|-----|----|-------|----|------|
| Telly Johnson Jr. | | | 15 | 5 | 0 | 3 | 47 | 1 | 9 |) | 3.1 |
| Gavin Williams | | | 6 | 4 | 5 | 0 | 45 | 0 | 20 |) | 7.5 |
| Trayvon Rudolph | | | 3 | 2 | 4 | 0 | 24 | 0 | 1 | 1 | 8.0 |
| Jaylen Poe | | | 5 | 1 | 5 | 0 | 15 | 0 | 6 | | 3.0 |
| Josh Holst | | | 3 | 1 | 9 | 4 | 15 | 0 | 14 | 4 | 5.0 |
| Ethan Hampton | | | 8 | 8 | 3 | 26 | -18 | 0 | 5 | , | -2.2 |
| | Tota | ls: | 40 | 16 | 51 | 33 | 128 | 1 | 20 |) | 3.2 |
| PASSING | | | C | -A-I | l | Yds | TD | Lo | ong | S | ack |
| Ethan Hampton | | | 10- | -25- | -1 | 70 | 0 | 1 | 13 | | 4 |
| Josh Holst | | | 6- | -8-0 |) | 31 | 0 | | 9 | | 0 |
| Trayvon Rudolph | | | 1- | -1-0 |) | 13 | 0 | 1 | 13 | | 0 |
| TEAM | | | 0- | -1-0 |) | 0 | 0 | | 0 | | 0 |
| | Tot | als: | 17- | -35- | -1 | 114 | 0 | 1 | 13 | | 4 |
| RECEIVING | | | TAF | RI | No. | Yard | s Y | AC | TD | L | ong |
| Andrew McElroy | | | 8 | | 5 | 38 | 1 | 3 | 0 | | 9 |
| Gavin Williams | | | 6 | | 4 | 12 | | 7 | 0 | | 5 |
| Brock Lampe | | | 3 | | 2 | 26 | 1 | 0 | 0 | | 13 |
| Grayson Barnes | | | 5 | | 2 | 22 | | 5 | 0 | | 12 |
| La'Don Bryant | | | 3 | | 1 | 10 | | 0 | 0 | | 10 |
| Cam Thompson | | | 4 | | 1 | 8 | | 0 | 0 | | 8 |
| Telly Johnson Jr. | | | 3 | | 1 | 1 | | 6 | 0 | | 1 |
| Jaylen Poe | | | 1 | | 1 | -3 | - | 1 | 0 | | 0 |
| Trayvon Rudolph | | | 1 | | 0 | 0 | | 0 | 0 | | 0 |
| | Tot | als: | 34 | | 17 | 114 | 4 | 0 | 0 | | 13 |
| PUNTING | | | No. | ۱. | Yds | Avg | Lo | ng | In20 |) | тв |
| Tom Foley | | | 5 | 2 | 227 | 45.4 | 5 | 2 | 2 | | 0 |
| | Tot | als: | 5 | 1 | 227 | 45.4 | 5 | 2 | 2 | | 0 |
| RETURNS | | Pur | nt | | | Kicko | if | | Inter | ce | pt |
| | No | Yd | s Lg | g | No | Yds | Lg | No | Yc | ls | Lg |
| Trayvon Rudolph | von Rudolph 0 | | 0 |) | 1 | 17 | 17 | 0 | C |) | 0 |
| Jashon Prophete | 0 | 0 | 0 |) | 0 | 0 | 0 | 1 | 1 | 9 | 19 |
| Totals: | 0 | 0 | 0 |) | 1 | 17 | 17 | 1 | 1 | 9 | 19 |

| FIELD GOALS | Qtr | Time | Di | st | Res | sult |
|-------------------|------|-------|-----|------|------|-------|
| Kanon Woodill | 2nd | 00:04 | 4 | 7 | GO | OD |
| Kanon Woodill | 4th | 00:17 | 4 | 2 | BLOO | CKED |
| | | | | | | |
| KICKOFFS | No. | Yards | s / | Avg | тв | OB |
| Austin Bullock | 3 | 162 | Ę | 54.0 | 0 | 1 |
| ALL-PURPOSE | Rush | Rcv | KR | PR | IR | Total |
| Gavin Williams | 45 | 12 | 0 | 0 | 0 | 57 |
| Telly Johnson Jr. | 47 | 1 | 0 | 0 | 0 | 48 |
| Trayvon Rudolph | 24 | 0 | 17 | 0 | 0 | 41 |
| Andrew McElroy | 0 | 38 | 0 | 0 | 0 | 38 |

FUMBLES

NIU - Ethan Hampton 1-1

Miami (OH) - Jayden Fuller 1-0

MIAMI (OH)

| RUSHING | No. | Gain | Loss | Net | TD | Lg | Avg |
|---------------|-----|------|------|-----|----|----|------|
| Keyon Mozee | 14 | 91 | 0 | 91 | 0 | 23 | 6.5 |
| Kevin Davis | 2 | 6 | 0 | 6 | 0 | 5 | 3.0 |
| Dylan Downing | 4 | 6 | 2 | 4 | 1 | 3 | 1.0 |
| ТЕАМ | 2 | 0 | 2 | -2 | 0 | 0 | -1.0 |
| Brett Gabbert | 6 | 11 | 23 | -12 | 0 | 7 | -2.0 |
| Totals: | 28 | 114 | 27 | 87 | 1 | 23 | 3.1 |
| | • | | | | | • | |

| PASSING | C-A-I | Yds | TD | Long | Sack |
|---------------|---------|-----|----|------|------|
| Brett Gabbert | 14-23-1 | 207 | 0 | 50 | 4 |
| Javon Tracy | 1-1-0 | 30 | 1 | 30 | 0 |
| Totals: | 15-24-1 | 237 | 1 | 50 | 4 |

| RECEIVING | TAR | No. | Yards | YAC | TD | Long |
|---------------|-----|-----|-------|-----|----|------|
| Javon Tracy | 9 | 6 | 79 | 32 | 0 | 26 |
| Reggie Virgil | 5 | 4 | 107 | 9 | 1 | 50 |
| Kevin Davis | 3 | 3 | 25 | 22 | 0 | 9 |
| Jack Coldiron | 3 | 1 | 13 | 2 | 0 | 13 |
| Andre Johnson | 1 | 1 | 13 | 2 | 0 | 13 |
| Kam Perry | 2 | 0 | 0 | 0 | 0 | 0 |
| Totals: | 23 | 15 | 237 | 67 | 1 | 50 |

| PUNTING | No. | Yds | Avg | Lo | ng | In20 | тв | | |
|-------------------|-----|------|------|------|--------|------|----|--------|-------|
| Alec Bevelhimer | | 4 | 129 | 32.2 | 4 | 7 | 2 | 0 | |
| | Tot | als: | 4 | 129 | 32.2 | 4 | 7 | 2 | 0 |
| RETURNS | | Pun | t | H | Kickof | f | I | nterco | ept |
| | No | Yds | s Lg | No | Yds | Lg | No | Yds | Lg |
| Kevin Davis | 1 | 6 | 6 | 1 | 26 | 26 | 0 | 0 | 0 |
| Jayden Fuller | 0 | 0 | 0 | 1 | -5 | 0 | 0 | 0 | 0 |
| Dylan Downing | 0 | 0 | 0 | 0 | 22 | 22 | 0 | 0 | 0 |
| Eli Blakey | 0 | 0 | 0 | 0 | 0 | 0 | 1 | 16 | 16 |
| Totals: | 1 | 6 | 6 | 2 | 43 | 26 | 1 | 16 | 16 |
| FIELD GOALS | | • | Qtr | Ti | me | Dist | | Res | ult |
| Dom Dzioban | | | 1st | 11 | :22 | 41 | | MISS | SED |
| Dom Dzioban | | | 2nd | 12 | :24 | 22 | | GO | DD |
| Dom Dzioban | | | 4th | 02 | :25 | 27 | | GO | DD |
| KICKOFFS | | | No. | Ya | rds | Avg | | тв | OB |
| Kellan McLaughlin | | | 5 | 32 | 24 | 64.8 | 3 | 4 | 0 |
| ALL-PURPOSE | | | Rush | Rc | v KF | P | R | IR | Total |
| Reggie Virgil | | | 0 | 10 | 7 0 | C |) | 0 | 107 |
| Keyon Mozee | | | 91 | 0 | 0 | C |) | 0 | 91 |
| Javon Tracy | | | 0 | 79 | 0 | C |) | 0 | 79 |
| Kevin Davis | | | 6 | 25 | 26 | 6 | 5 | 0 | 63 |





| FULL GAME | NIU | MIA |
|--------------------------------|---------|---------|
| FIRST DOWNS | 19 | 17 |
| Rushing | 9 | 4 |
| Passing | 9 | 10 |
| Penalty | 1 | 3 |
| NET YARDS RUSHING | 128 | 87 |
| Rushing Attempts | 40 | 28 |
| Average Per Rush | 3.2 | 3.1 |
| Rushing Touchdowns | 1 | 1 |
| Yards Gained Rushing | 161 | 114 |
| Yards Lost Rushing | 33 | 27 |
| NET YARDS PASSING | 114 | 237 |
| Completions-Attempts-Int | 17-35-1 | 15-24-1 |
| Average Per Attempt | 3.3 | 9.9 |
| Average Per Completion | 6.7 | 15.8 |
| Passing Touchdowns | 0 | 1 |
| TOTAL OFFENSE YARDS | 242 | 324 |
| Total offense plays | 75 | 52 |
| Average Gain Per Play | 3.2 | 6.2 |
| Fumbles: Number-Lost | 1-1 | 1-0 |
| Penalties: Number-Yards | 6-59 | 4-35 |
| PUNTS-YARDS | 5-227 | 4-129 |
| Average Yards Per Punt | 45.4 | 32.2 |
| Net Yards Per Punt | 44.2 | 32.2 |
| Inside 20 | 2 | 2 |
| 50+ Yards | 2 | 0 |
| Touchbacks | 0 | 0 |
| Fair catch | 4 | 2 |
| KICKOFF-YARDS | 3-162 | 5-324 |
| Average Yards Per Kickoff | 54.0 | 64.8 |
| Net Yards Per Kickoff | 32 | 41.4 |
| Touchbacks | 0 | 4 |
| Fair Catch Yards | 0 | 0 |
| Punt returns: Number-Yards-TD | 0-0-0 | 1-6-0 |
| Average Per Return | 0.0 | 6.0 |
| Kickoff returns: Number-Yds-TD | 1-17-0 | 2-43-0 |
| Average Per Return | 17.0 | 21.5 |
| Interceptions: Number-Yds-TD | 1-19-0 | 1-16-0 |
| Fumble Returns: Number-Yds-TD | 0-0-0 | 1-4-0 |
| Miscellaneous Yards | 0 | 3 |
| Possession Time | 32:56 | 27:04 |
| 1st Quarter | 07:18 | 07:42 |
| 2nd Quarter | 09:17 | 05:43 |
| 3rd Quarter | 08:24 | 06:36 |
| 4th Quarter | 07:57 | 07:03 |
| Third-Down Conversions | 10-18 | 2-10 |
| Fourth-Down Conversions | 1-2 | 0-0 |
| Red-Zone Scores-Chances | 1-2 | 3-3 |
| | 1 | 3-3 |
| Touchdowns Field geels | | |
| Field goals | 0 | 2 |
| Sacks By: Number-Yards | 4-23 | 4-26 |
| PAT Kicks | 0-0 | 2-2 |
| 2Pts Conversions | 0-1 | 0-0 |
| Field Goals | 1-2 | 2-3 |
| Points off Turnover | 3 | 0 |





FULL GAME

NIU

| 32 | | Totals | 0 31 | 24 | 55 | 4.0-23 | 5.0-25 | 0 | 0-0 | <u> </u> | 2 | 0 | 1 |
|----------|------------------------|--------|-----------|----------|------------|--------------------|-------------------------|----------------|---------------|----------------|-----------|-----------|-----------------|
| 32 | Quinton Urwiler | | 0 | 1 | 1 | 0.0-0 | 0.0-0 | 0 | 0-0 | 0-0 | 0 | 0 | 0 |
| 12 | Ty Myles | | 0 | 1 | | 0.0-0 | 0.0-0 | 0 | 0-0 | 0-0 | 0 | 0 | 0 |
| 10 | Jashon Prophete | | 0 | 1 | 1 | 0.0-0 | 0.0-0 | 0 | 0-0 | 1-19 | 1 | 0 | 0 |
| 10 | Demond Taylor | | 0 | 1 | | 0.0-0 | 0.0-0 | 0 | 0-0 | 0-0 | 0 | 0 | 0 |
| 00 11 | Jalonnie Williams | | 0 | 1 | 1 | 0.0-0 | 0.0-0 | 0 | 0-0 | 0-0 | 0 | 0 | 0 |
| 37 88 | Rickey Taylor Jr. | | 1 | 0 | 1 | 0.0-0 | 0.0-0 | 0 | 0-0 | 0-0 | 0 | 0 | 0 |
| 37 | Joey Rattin | | 1 | 0 | 1 | 0.0-0 | 0.0-0 | 0 | 0-0 | 0-0 | 0 | 0 | 0 |
| 21 8 | Devonte O'Malley | | 1 | 0 | 1 | 1.0-8 | 1.0-8 | 0 | 0-0 | 0-0 | 0 | 0 | 0 |
| 21 | Gavin Williams | | 1 | 0 | 1 | 0.0-0 | 0.0-0 | 0 | 0-0 | 0-0 | 0 | 0 | 0 |
| 27 51 | Cade Haberman | | 1 | 0 | 1 | 0.0-0 | 0.0-0 | 0 | 0-0 | 0-0 | 0 | 0 | 0 |
| 27 | Trey Porter | | 1 | 0 | 1 | 0.0-0 | 0.0-0 | 0 | 0-0 | 0-0 | 0 | 0 | 0 |
| 4 28 | Jaylen Poe | | 1 | 0 | 1 | 0.0-0 | 0.0-0 | 0 | 0-0 | 0-0 | 0 | 0 | 0 |
| 4 | Raishein Thomas | | 0 | 2 | 2 | 0.0-0 | 0.0-0 | 0 | 0-0 | 0-0 | 0 | 0 | 0 |
| 97 3 | Jacob Finley | | 2 | 1 | 2 | 0.0-0 | 0.0-0 | 0 | 0-0 | 0-0 | 0 | 0 | 0 |
| 97 | Roy Williams | | 2 | 0 | 2 | 1.0-6 | 1.0-6 | 0 | 0-0 | 0-0 | 0 | 0 | 0 |
| 44 | Christian Fuhrman | | 0 | 2 | 3 | 0.0-0 | 0.0-0 | 0 | 0-0 | 0-0 | 0 | 0 | 0 |
| 99 | Pierce Oppong | | 1 | 2 | 3 | 0.0-0 | 0.0-0 | 0 | 0-0 | 0-0 | 0 | 0 | 0 |
| , 15 | Santana Banner | | 1 | 2 | 3 | 0.0-0 | 0.0-0 | 0 | 0-0 | 0-0 | 0 | 0 | 0 |
| 20 | Jordan Hansen | | 2 | 1 | 3 | 0.0-0 | 0.0-0 | 0 | 0-0 | 0-0 | 0 | 0 | 0 |
| 20 | Jaden Dolphin | | 2 | 1 | 3 | 0.0-0 | 0.0-0 | 0 | 0-0 | 0-0 | 0 | 0 | 0 |
| 25 | Jake Gassaway | | 3 | 0 | 4 | 1.0-1 | 1.0-2 | 0 | 0-0 | 0-0 | 0 | 0 | 0 |
| 2 | Skyler Gill-Howard | | 2 | 2 | 4 | 0.0-0 | 1.0-2 | 0 | 0-0 | 0-0 | 0 | 0 | 1 |
| 2 | JaVaughn Byrd | | 5 | 4 | 6 | 0.0-0 | 0.0-0 | 0 | 0-0 | 0-0 | 1 | 0 | 0 |
| # 9 | Name Nate Valcarcel | | Solo 5 | Ast 4 | Total 9 | Sacks-Yds 1.0-8 | TFL-Yds 1.0-8 | FF 0 | FR-Yds 0-0 | Int-Yds 0-0 | BrUp 0 | Blks 0 | QBH 0 |

MIAMI (OH)

| # | Name | | Solo | Ast | Total | Sacks-Yds | TFL-Yds | FF | FR-Yds | Int-Yds | BrUp | Blks | QBH |
|----|------------------|--------|------|-----|-------|-----------|---------|----|--------|---------|------|------|-----|
| 15 | Matt Salopek | | 5 | 8 | 13 | 0.0-0 | 0.5-1 | 0 | 0-0 | 0-0 | 0 | 0 | 1 |
| 10 | Ty Wise | | 4 | 7 | 11 | 0.0-0 | 0.5-0 | 0 | 0-0 | 0-0 | 0 | 0 | 1 |
| 29 | Silas Walters | | 5 | 5 | 10 | 0.0-0 | 1.0-3 | 0 | 0-0 | 0-0 | 1 | 0 | 0 |
| 16 | Eli Blakey | | 3 | 7 | 10 | 0.0-0 | 0.0-0 | 0 | 0-0 | 1-16 | 0 | 0 | 0 |
| 11 | Corey Suttle | | 5 | 1 | 6 | 1.0-8 | 3.0-14 | 1 | 0-0 | 0-0 | 0 | 1 | 2 |
| 13 | Raion Strader | | 4 | 1 | 5 | 0.0-0 | 0.0-0 | 0 | 0-0 | 0-0 | 3 | 0 | 0 |
| 12 | Corban Hondru | | 2 | 3 | 5 | 0.0-0 | 0.0-0 | 0 | 0-0 | 0-0 | 0 | 0 | 0 |
| 0 | Savio Frazier | | 2 | 3 | 5 | 1.5-7 | 1.5-7 | 0 | 0-0 | 0-0 | 0 | 0 | 0 |
| 52 | Nasir Washington | | 1 | 2 | 3 | 0.0-0 | 0.0-0 | 0 | 0-0 | 0-0 | 0 | 0 | 0 |
| 23 | Oscar McWood | | 0 | 3 | 3 | 0.0-0 | 0.0-0 | 0 | 0-0 | 0-0 | 0 | 0 | 1 |
| 8 | Brian Ugwu | | 1 | 1 | 2 | 1.5-11 | 1.5-11 | 0 | 1-4 | 0-0 | 0 | 0 | 2 |
| 96 | Kobe Hilton | | 0 | 2 | 2 | 0.0-0 | 0.0-0 | 0 | 0-0 | 0-0 | 0 | 0 | 0 |
| 0 | Reggie Virgil | | 1 | 0 | 1 | 0.0-0 | 0.0-0 | 0 | 0-0 | 0-0 | 0 | 0 | 0 |
| 5 | Luke Evans | | 0 | 1 | 1 | 0.0-0 | 0.0-0 | 0 | 0-0 | 0-0 | 2 | 0 | 0 |
| 33 | Jackson Kuwatch | | 0 | 1 | 1 | 0.0-0 | 0.0-0 | 0 | 0-0 | 0-0 | 0 | 0 | 0 |
| 25 | Malcolm McCain | | 0 | 1 | 1 | 0.0-0 | 0.0-0 | 0 | 0-0 | 0-0 | 0 | 0 | 0 |
| 20 | Adam Trick | | 0 | 0 | 0 | 0.0-0 | 0.0-0 | 0 | 0-0 | 0-0 | 0 | 0 | 1 |
| | | Totals | 33 | 46 | 79 | 4.0-26 | 8.0-36 | 1 | 1-4 | 1-16 | 6 | 1 | 8 |





| NIU | | | MIAMI (| (OH) | |
|-----|----|--------------------|---------|------|-------------------|
| Pos | ## | OFFENSE | Pos | ## | OFFENSE |
| WR | 19 | McElroy, Andrew | WR | 0 | Virgil, Reggie |
| QB | 2 | Hampton, Ethan | WR | 1 | Johnson, Andre |
| RB | 21 | Williams, Gavin | WR | 10 | Perry, Kam |
| WR | 3 | Rudolph, Trayvon | WR | 11 | Tracy, Javon |
| FB | 49 | Lampe, Brock | RB | 3 | Mozee, Keyon |
| DE | 54 | Moore Jr., Ivan | QB | 5 | Gabbert, Brett |
| OL | 64 | Schooley, Matthew | OL | 56 | Holskey, Reid |
| OL | 65 | Zschernitz, Logan | OL | 64 | Borders, Kolby |
| OL | 76 | Champe, John | OL | 70 | Jados, Will |
| OL | 79 | Lippe, J.J. | OL | 71 | Young, John |
| WR | 88 | Taylor Jr., Rickey | OL | 77 | Nank, Charlie |
| Pos | ## | DEFENSE | Pos | ## | DEFENSE |
| DB | 1 | Prophete, Jashon | DL | 0 | Frazier, Savio |
| DE | 11 | Williams, Jalonnie | LB | 10 | Wise, Ty |
| S | 15 | Banner, Santana | DE | 11 | Suttle, Corey |
| CB | 2 | Byrd, JaVaughn | LB | 12 | Hondru, Corban |
| LB | 26 | Dolphin, Jaden | QB | 13 | Gotkowski, Thomas |
| CB | 3 | Finley, Jacob | LB | 15 | Salopek, Matt |
| LB | 44 | Fuhrman, Christian | DB | 16 | Blakey, Eli |
| DT | 51 | Haberman, Cade | DB | 29 | Walters, Silas |
| DL | 8 | O'Malley, Devonte | СВ | 5 | Evans, Luke |
| DB | 9 | Valcarcel, Nate | DL | 52 | Washington, Nasir |
| DE | 97 | Williams, Roy | DL | 8 | Ugwu, Brian |

NIU

0-Thompson, Cam, 0-Gill-Howard, Skyler, 10-Taylor, Demond, 11-Carter, Chris, 13-Myles, Ty, 15-Holst, Josh, 17-Maciorowski, Filip, 22-McGarrell, Cyrus, 22-Johnson Jr., Telly, 23-Pretto, Marc, 25-Gassaway, Jake, 27-Porter, Trey, 28-Sanders, Nevaeh, 28-Poe, Jaylen, 32-Urwiler, Quinton, 37-Rattin, Joey, 4-Thomas, Raishein, 5-Lynch, Justin, 52-Davis, Ivan, 53-Skartvedt, Luke, 54-Malcore, Evan, 55-Curry, Abiathar, 57-Hensley, Mark, 63-Hron, Landon, 66-Mahnesmith, Lane, 7-Hansen, Jordan, 8-Pardridge, Dane, 81-Barnes, Grayson, 82-Tewes, Tristen, 84-Dimopoulos, George, 87-Bryant, La'Don, 91-Hatfield, Isaac, 92-Woodill, Kanon, 95-Ingold, Lance, 96-Waskow, Jacob, 98-Foley, Tom, 99-Oppong, Pierce, 99-Bullock, Austin

Miami (OH)

13-Strader, Raion, 19-Caldwell, Ambe', 2-Downing, Dylan, 20-Trick, Adam, 22-Pons, Jackson, 23-McWood, Oscar, 25-McCain, Malcolm, 26-Coppess, Eli, 27-Blasini, Gino, 3-Hardrick, William, 30-Davis, Donovan, 31-Dzioban, Dom, 33-Kuwatch, Jackson, 34-McKinney, Christian, 35-Bevelhimer, Alec, 38-McLaughlin, Kellan, 4-Briggs, Connor, 46-Myers, Luke, 47-Rice, Brach, 50-Fuller, Jayden, 51-Smith, Eric, 59-Powell, Hudson, 74-Smith, Gregory, 8-Davis, Kevin, 85-Daniel, Preston, 86-Shane, Brian, 89-Coldiron, Jack, 9-Hammonds, Javon, 92-Andrews, Roosevelt, 94-Lukusa, Joshua, 96-Hilton, Kobe





| | | | Drive | Started | | Drive | Ended | Consumed | | |
|------|-----|-------|-------|-----------------|-------|-------|-------------------|----------|-------|--|
| Team | Qtr | Spot | Time | Obtained | Spot | Time | How lost | PI - Yds | TOP | |
| NIU | 1st | NIU23 | 11:22 | FieldGoalMissed | NIU25 | 08:18 | Punt | 6 - 2 | 03:04 | |
| NIU | | NIU19 | 07:19 | Punt | NIU26 | 05:36 | Punt | 3 - 7 | 01:43 | |
| NIU | | NIU25 | 02:31 | Kickoff | NIU33 | 14:46 | Punt | 6 - 8 | 02:45 | |
| NIU | 2nd | NIU25 | 12:24 | Kickoff | MIA49 | 06:51 | Punt | 8 - 26 | 05:33 | |
| NIU | | NIU33 | 03:45 | Kickoff | NIU50 | 02:01 | Interception | 5 - 17 | 01:44 | |
| NIU | | MIA31 | 01:45 | Interception | MIA30 | 00:04 | *FIELD GOAL | 4 - 1 | 01:41 | |
| NIU | 3rd | NIU25 | 15:00 | Kickoff | MIA41 | 09:46 | Downs | 12 - 34 | 05:14 | |
| NIU | | NIU21 | 07:27 | Punt | NIU30 | 05:15 | Punt | 5 - 9 | 02:12 | |
| NIU | | NIU39 | 00:58 | Punt | MIA00 | 11:51 | *TOUCHDOWN | 9 - 61 | 04:07 | |
| NIU | 4th | NIU09 | 08:26 | Punt | NIU29 | 05:46 | Fumble | 7 - 20 | 02:40 | |
| NIU | | NIU25 | 02:25 | Kickoff | MIA25 | 00:17 | Missed FG | 12 - 50 | 02:08 | |
| | | | | | | | | | | |
| | | | | | | | | | | |

| NIU | Q1 | Q2 | Q3 | Q4 | H1 | H2 | Total |
|------------------------|-------|-------|-------|-------|-------|-------|-------|
| Time of possession | 07:18 | 09:17 | 08:24 | 07:57 | 16:35 | 16:21 | 32:56 |
| 3rd down conversions | 2-5 | 2-4 | 3-5 | 3-4 | 4-9 | 6-9 | 10-18 |
| Average field position | NIU22 | NIU42 | NIU28 | NIU17 | NIU32 | NIU24 | NIU28 |
| 4th down conversions | 0-0 | 0-0 | 0-1 | 1-1 | 0-0 | 1-2 | 1-2 |

MIAMI (OH)

NIU

| Driv | | | | e Started | | | Drive En | ded | Consumed | | |
|------------|------------|-------|-------|-----------|---------|-------|----------|-------------------|----------|-------|--|
| Team | Qtr | Spot | Time | Obta | ined | Spot | Time | How lost | PI - Yds | TOP | |
| MIA | 1st | MIA28 | 14:53 | Kicł | coff | NIU23 | 11:22 | Missed FG | 7 - 49 | 03:31 | |
| MIA | | MIA29 | 08:18 | Pu | Punt | | 07:19 | Punt | 3 - 5 | 00:59 | |
| MIA | | MIA31 | 05:36 | Pu | Punt | | 02:31 | *TOUCHDOWN | 5 - 69 | 03:05 | |
| MIA | 2nd | MIA23 | 14:46 | Pu | Punt | | 12:24 | *FIELD GOAL | 7 - 73 | 02:22 | |
| MIA | | MIA13 | 06:51 | Pu | nt | NIU00 | 03:50 | *TOUCHDOWN | 6 - 87 | 03:01 | |
| MIA | | MIA40 | 02:01 | Interce | eption | MIA47 | 01:45 | Interception | 3 - 7 | 00:16 | |
| MIA | | MIA35 | 00:04 | Kicł | coff | MIA34 | 00:00 | End of half | 11 | 00:04 | |
| MIA | 3rd | MIA41 | 09:46 | Dov | vns | MIA45 | 07:27 | Punt | 3 - 4 | 02:19 | |
| MIA | | MIA18 | 05:15 | Pu | nt | MIA44 | 00:58 | Punt | 7 - 26 | 04:17 | |
| MIA | 4th | MIA36 | 11:44 | Kicł | coff | NIU40 | 08:26 | Punt | 5 - 24 | 03:18 | |
| MIA | | NIU25 | 05:46 | Fum | ıble | NIU09 | 02:25 | *FIELD GOAL | 7 - 16 | 03:21 | |
| MIA | | NIU36 | 00:17 | FieldGoa | lMissed | NIU37 | 00:00 | End of half | 11 | 00:17 | |
| Miami (O | H) | | | Q1 | Q2 | Q3 | Q4 | H1 | H2 | Total | |
| Time of pe | ossession | | | 07:42 | 05:43 | 06:36 | 07:03 | 13:25 | 13:39 | 27:04 | |
| 3rd down | conversion | s | | 0-2 0-2 | | 1-3 | 1-3 | 0-4 | 2-6 | 2-10 | |

| 3rd down conversions | 0-2 | 0-2 | 1-3 | 1-3 | 0-4 | 2-6 | 2-10 |
|------------------------|-------|-------|-------|-------|-------|-------|-------|
| Average field position | MIA29 | MIA28 | MIA30 | NIU42 | MIA28 | MIA47 | MIA36 |
| 4th down conversions | 0-0 | 0-0 | 0-0 | 0-0 | 0-0 | 0-0 | 0-0 |





| | | | Drive | Started | | Drive | Ended | Consumed | | |
|------|-----|-------|-------|-----------------|-------|-------|-------------------|----------|-------|--|
| Team | Qtr | Spot | Time | Obtained | Spot | Time | How lost | PI - Yds | TOP | |
| MIA | 1st | MIA28 | 14:53 | Kickoff | NIU23 | 11:22 | Missed FG | 7 - 49 | 03:31 | |
| NIU | | NIU23 | 11:22 | FieldGoalMissed | NIU25 | 08:18 | Punt | 6 - 2 | 03:04 | |
| MIA | | MIA29 | 08:18 | Punt | MIA34 | 07:19 | Punt | 3 - 5 | 00:59 | |
| NIU | | NIU19 | 07:19 | Punt | NIU26 | 05:36 | Punt | 3 - 7 | 01:43 | |
| MIA | | MIA31 | 05:36 | Punt | NIU00 | 02:31 | *TOUCHDOWN | 5 - 69 | 03:05 | |
| NIU | | NIU25 | 02:31 | Kickoff | NIU33 | 14:46 | Punt | 6 - 8 | 02:45 | |
| MIA | 2nd | MIA23 | 14:46 | Punt | NIU04 | 12:24 | *FIELD GOAL | 7 - 73 | 02:22 | |
| NIU | | NIU25 | 12:24 | Kickoff | MIA49 | 06:51 | Punt | 8 - 26 | 05:33 | |
| MIA | | MIA13 | 06:51 | Punt | NIU00 | 03:50 | *TOUCHDOWN | 6 - 87 | 03:01 | |
| NIU | | NIU33 | 03:45 | Kickoff | NIU50 | 02:01 | Interception | 5 - 17 | 01:44 | |
| MIA | | MIA40 | 02:01 | Interception | MIA47 | 01:45 | Interception | 3 - 7 | 00:16 | |
| NIU | | MIA31 | 01:45 | Interception | MIA30 | 00:04 | *FIELD GOAL | 4 - 1 | 01:41 | |
| MIA | | MIA35 | 00:04 | Kickoff | MIA34 | 00:00 | End of half | 11 | 00:04 | |
| NIU | 3rd | NIU25 | 15:00 | Kickoff | MIA41 | 09:46 | Downs | 12 - 34 | 05:14 | |
| MIA | | MIA41 | 09:46 | Downs | MIA45 | 07:27 | Punt | 3 - 4 | 02:19 | |
| NIU | | NIU21 | 07:27 | Punt | NIU30 | 05:15 | Punt | 5 - 9 | 02:12 | |
| MIA | | MIA18 | 05:15 | Punt | MIA44 | 00:58 | Punt | 7 - 26 | 04:17 | |
| NIU | | NIU39 | 00:58 | Punt | MIA00 | 11:51 | *TOUCHDOWN | 9 - 61 | 04:07 | |
| MIA | 4th | MIA36 | 11:44 | Kickoff | NIU40 | 08:26 | Punt | 5 - 24 | 03:18 | |
| NIU | | NIU09 | 08:26 | Punt | NIU29 | 05:46 | Fumble | 7 - 20 | 02:40 | |
| MIA | | NIU25 | 05:46 | Fumble | NIU09 | 02:25 | *FIELD GOAL | 7 - 16 | 03:21 | |
| NIU | | NIU25 | 02:25 | Kickoff | MIA25 | 00:17 | Missed FG | 12 - 50 | 02:08 | |
| MIA | | NIU36 | 00:17 | FieldGoalMissed | NIU37 | 00:00 | End of half | 11 | 00:17 | |





P1

R₂

1st Quarter

NIU wins toss and defers; MIA will receive; NIU will defend South end-zone.

(15:00) #99 A.Bullock kickoff 63 yards to the MIA02 #8 K.Davis return 26 yards to the MIA28 (#28 J.Poe). Miami (OH) drive starts at 14:53

- P1 1-10 MIA28 (14:53) Shotgun #5 B.Gabbert pass complete short right to #11 J.Tracy caught at MIA35, for 15 yards to the MIA43 (#2 J.Byrd; #15 S.Banner), 1ST DOWN.
- 1-10 MIA43 (14:09) Shotgun #5 B.Gabbert pass complete short right to #0 R.Virgil caught at NIU46, for 11 yards to the NIU46 (#2 P2 J.Byrd), 1ST DOWN.
- 1-10 NIU46 (13:30) Shotgun #5 B.Gabbert pass complete short middle to #0 R.Virgil caught at NIU33, for 16 yards to the NIU30 (#9 P3 N.Valcarcel), 1ST DOWN.
- (12:45) Shotgun #3 K.Mozee rush left for 0 yards to the NIU30 (#44 C.Fuhrman; #9 N.Valcarcel). 1-10 NIU30
- (12:03) Shotgun #5 B.Gabbert pass incomplete deep right to #11 J.Tracy thrown to NIU05. 2-10 NIU30 3-10 NIU30 (11:58) Shotgun #5 B.Gabbert pass complete short right to #8 K.Davis caught at NIU32, for 7 yards to the NIU23 (#9
- N.Valcarcel).
- NIU23 (11:26) #31 D.Dzioban field goal attempt from 41 yards NO GOOD (H: #35 A.Bevelhimer, LS: #59 H.Powell), clock 11:22. 4-3 7 plays, 49 yards, 03:31

NIU drive starts at 11:22

- 1-10 NIU23 (11:22) Shotgun #21 G.Williams rush middle for 7 yards gain to the NIU30 (#5 L.Evans; #16 E.Blakey).
- 2-3 NIU30 (10:51) Shotgun #2 E.Hampton pass incomplete short right to #49 B.Lampe thrown to NIU35 QB hurried by #8 B.Ugwu. (10:43) Shotgun #2 E.Hampton pass complete short right to #19 A.McElroy caught at NIU32, for 5 yards to the NIU35 (#29 3-3 NIU30
- S.Walters), out of bounds, 1ST DOWN.
- 1-10 NIU35 (10:11) PENALTY NIU False Start (#49 B.Lampe) 5 yards from NIU35 to NIU30. NO PLAY.
- 1-15 NIU30 (09:58) Shotgun #2 E.Hampton pass complete short right to #21 G.Williams caught at NIU32, for 4 yards to the NIU34 (#16 È.Blakey).
- 2-11 NIU34 (09:18) Shotgun #2 E.Hampton pass incomplete short right to #22 T.Johnson Jr. thrown to NIU40 QB hurried by #11 C.Suttle.
- 3-11 NIU34 (09:14) Shotgun #2 E.Hampton pass complete short right to #21 G.Williams caught at NIU32, for 10 yards to the NIU44 (#10 T.Wise; #15 M.Salopek) PENALTY NIU Tripping (#54 E.Malcore) 15 yards from NIU34 to NIU19. NO PLAY.
- #2 E.Hampton injured on the play.
- 3-26 NIU19 (08:55) Shotgun #21 G.Williams rush left for 6 yards gain to the NIU25 (#15 M.Salopek).

4-20 NIU25 (08:24) #98 T.Foley punt 46 yards to the MIA29 fair catch by #8 K.Davis at MIA29.

6 plays, 2 yards, 03:04

- Miami (OH) drive starts at 08:18
- 1-10 MIA29 (08:17) Shotgun #3 K.Mozee rush left for 5 yards gain to the MIA34 (#2 J.Byrd), out of bounds.
- 2-5 MIA34 (07:40) Shotgun #5 B.Gabbert pass incomplete deep right to #10 K.Perry thrown to NIU25 broken up by #1 J.Prophete.
- 3-5 MIA34 (07:34) No Huddle-Shotgun #5 B.Gabbert pass incomplete short left to #89 J.Coldiron thrown to MIA45 broken up by #2
- J.Byrd. 4-5 MIA34 (07:29) #35 A.Bevelhimer punt 47 yards to the NIU19.

3 plays, 5 yards, 00:59

NIU drive starts at 07:19

- 1-10 NIU19 (07:18) Shotgun #28 J.Poe rush right for 6 yards gain to the NIU25 (#12 C.Hondru; #16 E.Blakey).
- 2-4 NIU25 (06:39) Shotgun #2 E.Hampton pass complete short right to #22 T.Johnson Jr. caught at NIU20, for 1 yard to the NIU26 (#10 T.Wise)
- 3-3 NIU26 (05:48) Shotgun #2 E.Hampton pass incomplete short left to #0 C.Thompson thrown to NIU35 QB hurried by #15 M.Salopek.
- NIU26 (05:43) #98 T.Foley punt 43 yards to the MIA31 fair catch by #8 K.Davis at MIA31. 4-3

3 plays, 7 yards, 01:43

Miami (OH) drive starts at 05:36

1-10 MIA31 PENALTY NIU Offside (#97 R.Williams) 5 yards from MIA31 to MIA36. NO PLAY. (05:36) Shotgun #5 B.Gabbert pass complete short middle to #89 J.Coldiron caught at MIA47, for 13 yards to the MIA49 P4 1-5 MIA36 (#25 J.Gassaway), 1ST DOWN. 1-10 MIA49 (04:52) Shotgun #8 K.Davis rush right for 5 yards gain to the NIU46 (#25 J.Gassaway). 2-5 NIU46 (04:08) Shotgun #5 B.Gabbert pass complete short right to #8 K.Davis caught at NIU46, for 9 yards to the NIU37 (#3 P5 J.Finley), out of bounds, 1ST DOWN. 1-10 NIU37 (03:30) Shotgun #5 B.Gabbert pass complete deep left to #11 J.Tracy caught at NIU11, for 26 yards to the NIU11 (#9 P6 N.Valcarcel), 1ST DOWN. (02:40) Timeout by MIA. 1-10 NIU11 (02:40) Shotgun #5 B.Gabbert pass incomplete short middle to #11 J.Tracy thrown to NIU00 broken up by #15 S.Banner X7 PENALTY NIU Pass Interference (#15 S.Banner) 9 yards from NIU11 to NIU02, 1ST DOWN. NO PLAY. NIU02 (02:36) Shotgun #2 D.Downing rush middle for 2 yards gain to the NIU00 TOUCHDOWN, clock 02:31. 1-G NIU03 #31 D.Dzioban kick attempt good (H: #35 A.Bevelhimer, LS: #59 H.Powell) NIU 0, Miami (OH) 7. 5 plays, 69 yards, 03:05 (02:31) #38 K.McLaughlin kickoff 65 yards to the NIU00, Touchback. NIU drive starts at 02:31

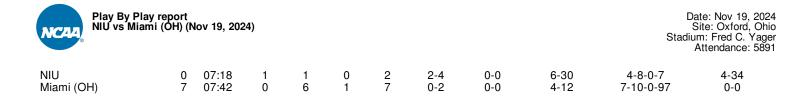
- 1-10 NIU25 (02:27) No Huddle-Shotgun #3 T.Rudolph rush right for 9 yards gain to the NIU34 (#29 S.Walters).
- (01:51) Shotgun #2 E.Hampton pass incomplete short left to #87 L.Bryant thrown to NIU42 broken up by #13 R.Strader. 2-1 NIU34
- (01:47) #2 E.Hampton rush middle for 1 yard gain to the NIU35 (#96 K.Hilton; #10 T.Wise), 1ST DOWN. NIU34 3-1
- 1-10 NIU35 (00:59) #2 E.Hampton rush left for 1 yard gain to the NIU36 (#15 M.Salopek).

(14:56) Timeout.

| | | 1st Do | owns | | Conve | rsions | | | | | |
|---------|-------|--------------|------|---|-------|--------|-----|-----|---------|---------|-----------|
| Summary | Score | Time Poss | R | Р | Х | Т | 3rd | 4td | Rushing | Passing | Penalties |
| | | | | | | | | | | | |

POWERED BY genius sports

^(00:17) Shotgun #2 E.Hampton pass complete short right to #28 J.Poe caught at NIU34, for 3 yards loss to the NIU33 (#29 2-9 NIU36 S.Walters).

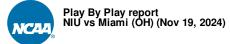






| FIRST QUARTER | | | | | | | | | NIU | | | | MIA | | |
|------------------------|---------|------|-------|-----|-------|------|------|-----------------|--------|------|--------|------|--------|------|------|
| Score | | | | | | | | | 0 | | | | 7 | | |
| FIRST DOWNS | | | | | | | | | 2 | | | | 7 | | |
| RUSHES-YARDS (NE | T) | | | | | | | | 6-30 | | | | 4-12 | | |
| PASSING YDS (NET) | | | | | | | | | 7 | | | | 97 | | |
| Passes Cmp-Att-Int | | | | | | | | | 4-8-0 | | | | 7-10-0 |) | |
| TOTAL OFFENSE PL | AYS-YAF | rds | | | | | | | 14-37 | | | | 14-10 | 9 | |
| Fumble Returns-Yards | | | | | | | | | 0-0 | | | | 0-0 | | |
| Punt Returns-Yards | | | | | | | | | 0-0 | | | | 0-0 | | |
| Kickoff Returns-Yards | | | | | | | | | 0-0 | | | | 1-26 | | |
| Interception Returns-Y | ards | | | | | | | | 0-0 | | | | 0-0 | | |
| Punts (Number-Avg) | | | | | | | | | 2-44.5 | | | | 1-47.0 |) | |
| Fumbles-Lost | | | | | | | | | 0-0 | | | | 0-0 | | |
| Penalties-Yards | | | | | | | | | 4-34 | | | | 0-0 | | |
| Possession Time | | | | | | | | | 07:18 | | | | 07:42 | 2 | |
| Third-Down Conversion | ns | | | | | | | | 2 of 4 | | | | 0 of 2 | 2 | |
| Fourth-Down Conversi | ons | | | | | | | | 0 of 0 | | | | 0 of 0 |) | |
| Red-Zone Scores-Cha | nces | | | | | | | | 0-0 | | | | 1-1 | | |
| | | NIL | J | | | | | | I | МАІМ | I (OH) | | | | |
| Rushing | No. | Gain | Loss | Net | TD | Lg | Avg | Rushing | No. | Gain | Loss | Net | TD | Lg | Avg |
| Gavin Williams | 2 | 13 | 0 | 13 | 0 | 7 | 6.5 | Keyon Mozee | 2 | 5 | 0 | 5 | 0 | 5 | 2.5 |
| Trayvon Rudolph | 1 | 9 | 0 | 9 | 0 | 9 | 9.0 | Kevin Davis | 1 | 5 | 0 | 5 | 0 | 5 | 5.0 |
| Jaylen Poe | 1 | 6 | 0 | 6 | 0 | 6 | 6.0 | Dylan Downing | 1 | 2 | 0 | 2 | 1 | 2 | 2.0 |
| Ethan Hampton | 2 | 2 | 0 | 2 | 0 | 1 | 1.0 | | | | | | | | |
| Passing | C-A-I | Y | ds 1 | ГD | Long | | Sack | Passing | C-A- | ·I | Yds | TD | Long | 3 | Sack |
| Ethan Hampton | 4-8-0 | | 7 | 0 | 5 | | 0 | Brett Gabbert | 7-10- | -0 | 97 | 0 | 26 | | 0 |
| Receiving | TAR | No. | Yards | YA | C 1 | ГD | Long | Receiving | TAR | No. | Yards | s YA | AC . | TD | Long |
| Andrew McElroy | 1 | 1 | 5 | 3 | | 0 | 5 | Javon Tracy | 3 | 2 | 41 | 8 | 3 | 0 | 26 |
| Gavin Williams | 1 | 1 | 4 | 2 | 2 | 0 | 4 | Reggie Virgil | 2 | 2 | 27 | 3 | 3 | 0 | 16 |
| Telly Johnson Jr. | 2 | 1 | 1 | 6 | ; | 0 | 1 | Kevin Davis | 2 | 2 | 16 | 1 | 8 | 0 | 9 |
| Jaylen Poe | 1 | 1 | -3 | -1 | l | 0 | 0 | Jack Coldiron | 2 | 1 | 13 | 2 | 2 | 0 | 13 |
| Punting | No. | Yds | Avg | Lon | g | In20 | тв | Punting | No. | Yds | Avg | Lor | ng | In20 | тв |
| Tom Foley | 2 | 89 | 44.5 | 46 | ; | 0 | 0 | Alec Bevelhimer | 1 | 47 | 47.0 | 47 | 7 | 1 | 0 |
| Punt Returns | No. | | Yards | ٦ | ٢D | L | ong | Punt Returns | No. | | Yards | | TD | L | ong |
| Kick Returns | No. | | Yards | ٦ | ٢D | L | ong | Kick Returns | No. | | Yards | | TD | L | ong |
| | | | | | | | | Kevin Davis | 1 | | 26 | | 0 | | 26 |
| Tackles | UA-A | ۱. | Total | 5 | Sacks | | TFL | Tackles | UA- | Α | Total | ; | Sacks | | TFL |
| Nate Valcarcel | 3-1 | | 4 | | 0.0 | | 0.0 | Eli Blakey | 1-2 | 2 | 3 | | 0.0 | | 0.0 |
| JaVaughn Byrd | 2-1 | | 3 | | 0.0 | | 0.0 | Silas Walters | 3-0 |) | 3 | | 0.0 | | 1.0 |
| Jake Gassaway | 2-0 | | 2 | | 0.0 | | 0.0 | Matt Salopek | 2-0 | | 2 | | 0.0 | | 0.0 |
| - | | | | | | | 0.0 | T) A / | 4 4 | | 0 | | 0.0 | | 0.0 |
| Christian Fuhrman | 0-1 | | 1 | | 0.0 | | 0.0 | Ty Wise | 1-1 | | 2 | | 0.0 | | 0.0 |

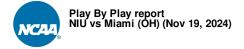




2nd Quarter

| 2nd Quarter | |
|---|------|
| 3-12 NIU33 (15:00) Shotgun #2 E.Hampton pass incomplete short right to #0 C.Thompson thrown to NIU49 broken up by #13 R.Strader. | |
| #0 C.Thompson, #16 E.Blakey injured on the play. | |
| (14:56) Timeout. 4-12 NIU33 (14:56) #98 T.Foley punt 50 yards to the MIA17 #8 K.Davis return 6 yards to the MIA23 (#27 T.Porter), out of bounds. 6 plays, 8 yards, 02:45 | |
| Miami (OH) drive starts at 14:46 | 50 |
| 1-10 MIA23 (14:46) Shotgun #3 K.Mozee rush left for 23 yards gain to the MIA46 (#9 N.Valcarcel), out of bounds, 1ST DOWN. 1-10 MIA46 (14:15) Shotgun #3 K.Mozee rush middle for 0 yards to the MIA46 (#26 J.Dolphin). | R8 |
| 2-10 MIA46 (13:28) Shotgun #5 B.Gabbert pass complete deep left to #0 R.Virgil caught at NIU10, for 50 yards to the NIU04 (#2 J.Byrd), 1ST DOWN. | P9 |
| 1-G NIU04 (12:41) Shotgun #5 B.Gabbert pass incomplete short right to #89 J.Coldiron thrown to NIU00. 2-G NIU04 (12:35) Shotgun #5 B.Gabbert pass incomplete short right to #11 J.Tracy thrown to NIU00. | |
| 3-G NIU04 (12:31) Shotgun #5 B.Gabbert pass incomplete short left to #0 R.Virgil thrown to NIU00. | |
| 4-G NIU04 (12:27) #31 D.Dzioban field goal attempt from 22 yards GOOD (H: #35 A.Bevelhimer, LS: #59 H.Powell), clock 12:24. NIU 0, Miami (OH) 10. | |
| 7 plays, 73 yards, 02:22 | |
| (12:24) #38 K.McLaughlin kickoff 65 yards to the NIU00, Touchback. | |
| NIU drive starts at 12:24 1-10 NIU25 (12:19) Shotgun #21 G.Williams rush left for 4 yards gain to the NIU29 (#15 M.Salopek; #10 T.Wise). | |
| 2-6 NIU29 (11:42) Shotgun #22 T.Johnson Jr. rush middle for 2 yards gain to the NIU31 (#23 O.McWood; #15 M.Salopek). | |
| 3-4 NIU31 (11:02) Shotgun #2 E.Hampton rush middle for 5 yards gain to the NIU36 (#12 C.Hondru), 1ST DOWN. 1-10 NIU36 (10:22) Shotgun #22 T.Johnson Jr. rush right for 8 yards gain to the NIU44 (#23 O.McWood; #16 E.Blakey). | R3 |
| 2-2 NIU44 (09:39) Shotgun #28 J.Poe rush middle for 4 yards gain to the NIU48 (#11 C.Suttle), 1ST DOWN. | R4 |
| 1-10 NIU48 (08:59) #28 J.Poe rush right for 4 yards gain to the MIA48 (#52 N.Washington). | |
| 2-6 MIA48 (08:20) Shotgun #28 J.Poe rush right for 1 yard gain to the MIA47 (#10 T.Wise; #15 M.Salopek). 3-5 MIA47 (07:35) Shotgun #22 T.Johnson Jr. rush right for 2 yards loss to the MIA49 (#11 C.Suttle). | |
| 4-7 MIA49 (06:57) #98 T.Foley punt 36 yards to the MIA13 fair catch by #8 K.Davis at MIA13. | |
| 8 plays, 26 yards, 05:33 Miami (OH) drive starts at 06:51 | |
| 1-10 MIA13 (06:50) #8 K.Davis rush right for 1 yard gain to the MIA14 (#15 S.Banner). | |
| 2-9 MIA14 (06:12) Shotgun #5 B.Gabbert rush left for 4 yards gain to the MIA18 (#51 C.Haberman) PENALTY NIU Holding (#3 J.Finley) 10 yards from MIA18 to MIA28, 1ST DOWN. | X10 |
| 1-10 MIA28 (05:47) Shotgun #5 B.Gabbert pass complete short right to #11 J.Tracy caught at MIA30, for 8 yards to the MIA36 (#26 J.Dolphin). | |
| 2-2 MIA36 (05:03) Shotgun #5 B.Gabbert pass complete short right to #11 J.Tracy caught at MIA43, for 16 yards to the NIU48 (#15 S.Banner; #26 J.Dolphin), 1ST DOWN, PENALTY NIU Targeting (#15 S.Banner) 15 yards from NIU48 to NIU33, 1ST DOWN. | PX12 |
| #11 J.Tracy injured on the play. 1-10 NIU33 (04:36) Shotgun #3 K.Mozee rush middle for 3 yards gain to the NIU30 (#99 P.Oppong). | |
| 2-7 NIU30 (03:57) Shotgun #11 J.Tracy pass complete deep right to #0 R.Virgil caught at NIU00, for 30 yards to the NIU00 TOUCHDOWN, clock 03:50, 1ST DOWN. | P13 |
| NIU03 #31 D.Dzioban kick attempt good (H: #35 A.Bevelhimer, LS: #59 H.Powell). | t |
| NIU 0, Miami (OH) 17. 6 plays, 87 yards, 03:01 | |
| PENALTY MIA UNS: Unsportsmanlike Conduct (#0 R.Virgil) 15 yards from MIA35 to MIA20. NO PLAY. | |
| (03:50) #38 K.McLaughlin kickoff 64 yards to the NIU16 #3 T.Rudolph return 17 yards to the NIU33 (#15 M.Salopek; #33 J.Kuwatch). | |
| NIU drive starts at 03:45 | |
| 1-10 NIU33 (03:43) Shotgun #2 E.Hampton pass incomplete short left to #21 G.Williams thrown to NIU30 QB hurried by #11 C.Suttle. | |
| 2-10 NIU33 (03:40) Shotgun #22 T.Johnson Jr. rush left for 2 yards gain to the NIU35 (#11 C.Suttle). 3-8 NIU35 (02:54) Shotgun #2 E.Hampton pass complete short middle to #81 G.Barnes caught at NIU47, for 12 yards to the NIU47 | P5 |
| (#16 E.Blakey), 1ST DOWN. | |
| 1-10 NIU47 (02:33) Shotgun #21 G.Williams rush left for 3 yards gain to the NIU50 (#10 T.Wise). 2-7 NIU50 (02:11) Shotgun #2 E.Hampton pass intercepted by #16 E.Blakey at MIA24 QB hurried by #8 B.Ugwu #16 E.Blakey return 16 yards to the MIA40 (#21 G.Williams). | ı |
| 5 plays, 17 yards, 01:44 | |
| Miami (OH) drive starts at 02:01 1-10 MIA40 (02:01) Shotgun #5 B.Gabbert pass complete short left to #11 J.Tracy caught at MIA45, for 5 yards to the MIA45 (#7 | |
| J.Hansen). (01:57) Timeout. | |
| 2-5 MIA45 (01:57) Shotgun #3 K.Mozee rush middle for 2 yards gain to the MIA47 (#4 R.Thomas; #44 C.Fuhrman). (01:51) Timeout by NIU. | |
| 3-3 MIA47 (01:51) Shotgun #5 B.Gabbert pass intercepted by #1 J.Prophete at NIU50 #1 J.Prophete return 19 yards to the MIA31 (i R.Virgil). | #0 |
| 3 plays, 7 yards, 00:16 NIU drive starts at 01:45 | |
| 1-10 MIA31 (01:41) Shotgun #2 E.Hampton pass incomplete short left to #87 L.Bryant thrown to MIA26. | |
| 2-10 MIA31 (01:37) Shotgun #21 G.Williams rush left for 5 yards gain to the MIA26 (#0 S.Frazier). | |
| 3-5 MIA26 (00:55) Shotgun #2 E.Hampton sacked for loss of 4 yards to the MIA30 (#8 B.Ugwu, #0 S.Frazier). (00:08) Timeout by NIU. | |
| 4-9 MIA30 (00:07) #92 K.Woodill field goal attempt from 47 yards GOOD (H: #81 G.Barnes, LS: #91 I.Hatfield), clock 00:04. NIU 3, Miami (OH) 17. | |
| | 4 |





4 plays, 1 yards, 01:41 (00:04) #99 A.Bullock kickoff 53 yards to the MIA12, out of bounds at MIA12. Miami (OH) drive starts at 00:04 1-10 MIA35 (00:02) Kneel down by Miami (OH) at MIA34 for loss of 1 yard. 1 plays, -1 yards, 00:04

| | | Time | | 1st D | 1st Downs | | Conve | ersions | | | |
|------------|-------|-------|---|-------|-----------|---|-------|---------|---------|-----------|-----------|
| Summary | Score | Poss | R | Р | Х | Т | 3rd | 4td | Rushing | Passing | Penalties |
| NIU | 3 | 09:17 | 2 | 1 | 0 | 3 | 2-5 | 0-0 | 12-32 | 1-5-1-12 | 2-25 |
| Miami (OH) | 10 | 05:43 | 1 | 3 | 2 | 6 | 0-2 | 0-0 | 7-32 | 5-9-1-109 | 1-15 |



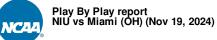


3-10

| SECOND QUARTER | | | | | | | | | NIU | | | | MIA | | |
|---|--------------|---------|------------|-----------|----------|------|------------|-----------------|----------------|--------------|-----------------|------|--------|------|---------|
| Score | | | | | | | | | 3 | | | | 10 | | |
| | | | | | | | | | 3 | | | | 6 | | |
| RUSHES-YARDS (NE | | | | | | | | | 12-32 | | | | 7-32 | | |
| • | | | | | | | | | 12-32 | | | | 109 | | |
| PASSING YDS (NET) Passes Cmp-Att-Int | | | | | | | | | | 109 5-9-1 | | | | | |
| TOTAL OFFENSE PL | | DDC | | | | | | | 1-5-1 17-44 | | | | 16-14 | | |
| Fumble Returns-Yards | | nuə | | | | | | | 0-0 | | | | 0-0 | 1 | |
| | 5 | | | | | | | | 0-0 | | | | | | |
| Punt Returns-Yards | | | | | | | | | | | | | 1-6 | | |
| Kickoff Returns-Yards | | | | | | | | | 1-17 | | | | 0-0 | | |
| nterception Returns-Y | ards | | | | | | | | 1-19 | | | | 1-16 | | |
| Punts (Number-Avg) | | | | | | | | | 2-43.0 | | | | 0-0.0 |) | |
| umbles-Lost | | | | | | | | | 0-0 | | | | 0-0 | | |
| enalties-Yards | | | | | | | | | 2-25 | | | | 1-15 | | |
| Possession Time | | | | | | | | | 09:17 | | | | 05:43 | | |
| Third-Down Conversio | - | | | | | | | | 2 of 5 | | | | 0 of 2 | | |
| ourth-Down Conversi | ions | | | | | | | | 0 of 0 | | | | 0 of (|) | |
| Red-Zone Scores-Cha | inces | | | | | | | | 0-0 | | | | 1-1 | | |
| | | N | U | | | | | | Ν | ΙΙΑΜΙ | (OH) | | | | |
| Rushing | No. | Gain | Loss | Net | TD | Lg | Avg | Rushing | No. | Gain | Loss | Net | TD | Lg | A |
| Gavin Williams | 3 | 12 | 0 | 12 | 0 | 5 | 4.0 | Keyon Mozee | 4 | 28 | 0 | 28 | 0 | 23 | 7 |
| elly Johnson Jr. | 4 | 12 | 2 | 10 | 0 | 8 | 2.5 | Brett Gabbert | 1 | 4 | 0 | 4 | 0 | 4 | 4 |
| laylen Poe | 3 | 9 | 0 | 9 | 0 | 4 | 3.0 | Kevin Davis | 1 | 1 | 0 | 1 | 0 | 1 | 1 |
| Ethan Hampton | 2 | 5 | 4 | 1 | 0 | 5 | 0.5 | TEAM | 1 | 0 | 1 | -1 | 0 | 0 | -1 |
| Passing | C-A-I | | ∕ds 1 | D | Long | S | Back | Passing | C-A-I | Y | ds [.] | TD | Long | J | Sac |
| Ethan Hampton | 1-5-1 | | 12 | 0 | 12 | | 1 | Brett Gabbert | 4-8-1 | 7 | 79 | 0 | 50 | | 0 |
| | | | | | | | | Javon Tracy | 1-1-0 | 3 | 30 | 1 | 30 | | 0 |
| Receiving | TAR | No. | Yards | YA | с то |) L | Long | Receiving | TAR | No. | Yards | S YA | AC | TD | Lon |
| Grayson Barnes | 1 | 1 | 12 | 0 | 0 | | 12 | Javon Tracy | 4 | 3 | 29 | 1 | 5 | 0 | 16 |
| Cam Thompson | 2 | 0 | 0 | 0 | 0 | | 0 | Reggie Virgil | 3 | 2 | 80 | 6 | 6 | 1 | 50 |
| Gavin Williams | 1 | 0 | 0 | 0 | 0 | | 0 | Jack Coldiron | 1 | 0 | 0 | (|) | 0 | 0 |
| La'Don Bryant | 1 | 0 | 0 | 0 | 0 | | 0 | Kam Perry | 1 | 0 | 0 | (|) | 0 | 0 |
| Punting | No. | Yds | Avg | Long | u In | 20 | тв | Punting | No. | Yds | Avg | Loi | na | In20 | т |
| Tom Foley | 2 | 86 | 43.0 | 50 | | 1 | 0 | | | | <u> </u> | | 0 | | |
| Punt Returns | No. | | Yards | Т | D | Lo | na | Punt Returns | No. | | Yards | | TD | L | ong |
| | | | | - | - | | .9 | Kevin Davis | 1 | | 6 | | 0 | _ | 6 |
| Kick Returns | No. | | Yards | т | D | Lo | na | Kick Returns | No. | | Yards | | TD | L | ong |
| Trayvon Rudolph | 1 | | 17 | |) | 1 | - | | | | | | | | - · · g |
| Tackles | UA- | Α | Total | | acks | | TFL | Tackles | UA-/ | Α | Total | : | Sacks | | TFL |
| Jaden Dolphin | 2-1 | | 3 | | 0.0 | | 0.0 | Matt Salopek | 0-4 | | 4 | | 0.0 | | 0.0 |
| Santana Banner | 1-1 | | 2 | | 0.0 | | 0.0 | Corey Suttle | 3-0 | | 3 | | 0.0 | | 1.0 |
| Cade Haberman | 1-0 | | 1 | | 0.0 | | 0.0 | Ty Wise | 1-2 | | 3 | | 0.0 | | 0.0 |
| Christian Fuhrman | 0-1 | | 1 | | 0.0 | | 0.0 | Eli Blakey | 1-1 | | 2 | | 0.0 | | 0.0 |
| | | | | | 0.0 | | 0.0 | En Diakey | 1-1 | | - | | 0.0 | | |
| Qtr Time Scoring I | - | | | 0.00.00 |) | | | | | | | | | | V- |
| 2nd 12:24 MIA - #31 | | | | | | | | | | | | | | | 0- |
| 2nd 03:50 MIA - #0 | R. Virgil 30 |) ya ba | ass from # | II J. Ira | acy (#31 | D.Dz | zioban kio | к), 6-87, 03:01 | | | | | | | 0-1 |

2nd 00:04 NIU - #92 K.Woodill 47 yd FG, 4-1, 01:41





3rd Quarter

| | | Sid Quarter | |
|------------|-----------|--|-----|
| | | (15:00)_#38 K.McLaughlin kickoff 65 yards to the NIU00, Touchback. | |
| | | | |
| | | (14:59) Shotgun #2 E.Hampton pass incomplete short left to #22 T.Johnson Jr. thrown to NIU21. | |
| | | (14:55) Shotgun #22 T.Johnson Jr. rush middle for 8 yards gain to the NIU33 (#12 C.Hondru; #29 S.Walters). | R6 |
| 3-2 | 11033 | (14:18) Shotgun #22 T.Johnson Jr. rush middle for 2 yards gain to the NIU35 (#15 M.Salopek; #52 N.Washington), 1ST DOWN. | ΠŬ |
| 1-10 | NIU35 | (13:34) Shotgun #22 T.Johnson Jr. rush middle for 4 yards gain to the NIU39 (#10 T.Wise; #29 S.Walters). | |
| | | (12:57) Shotgun #22 T.Johnson Jr. rush right for 1 yard gain to the NIU40 (#0 S.Frazier; #23 O.McWood). | |
| | | (12:19) Shotgun #2 E.Hampton pass complete short left to #81 G.Barnes caught at NIU45, for 10 yards to the NIU50 (#29 | P7 |
| | | S.Walters), 1ST DOWN. | |
| #13 R. | .Strade | r injured on the play. | |
| | | (12:08) Shotgun #28 J.Poe rush left for 0 yards to the NIU50 (#10 T.Wise). | _ |
| 2-10 | NIU50 | (11:15) Shotgun #3 T.Rudolph pass complete short right to #49 B.Lampe caught at MIA40, for 13 yards to the MIA37 (#10 | P8 |
| 1 10 | | T.Wise), 1ST DOWN. | |
| | | (10:39) Shotgun #22 T.Johnson Jr. rush middle for 5 yards gain to the MIA32 (#12 C.Hondru; #16 E.Blakey). | |
| | | (10:03) Shotgun #2 E.Hampton pass incomplete deep left to #3 T.Rudolph thrown to MIA12. (09:58) Shotgun #2 E.Hampton pass incomplete short left to #81 G.Barnes thrown to MIA25 broken up by #29 S.Walters. | |
| 3-5 4-5 | MIA32 | (09:53) Shotgun #2 E.Hampton sacked for loss of 9 yards to the MIA41 (#8 B.Ugwu), TURNOVER ON DOWNS. | |
| - 0 | 10117 102 | 12 plays. 34 vards. 05:14 | |
| Miami | (OH) d | Irive starts at 09:46 | |
| 1-10 | MIA41 | (09:44) Shotgun #3 K.Mozee rush left for 0 yards to the MIA41 (#11 J.Williams; #10 D.Taylor). | |
| | | (08:59) Shotgun #5 B.Gabbert sacked for loss of 6 yards to the MIA35 (#97 R.Williams). | |
| 3-16 | MIA35 | (08:18) Shotgun #3 K.Mozee rush middle for 10 yards gain to the MIA45 (#1 J.Prophete; #44 C.Fuhrman). | |
| 4-6 | MIA45 | (07:33) #35 A.Bevelhimer punt 34 yards to the NIU21 fair catch by #8 D.Pardridge at NIU21. | |
| NII 1 d. | rivo oto | 3 plays, 4 yards, 02:19 | |
| | | Irts at 07:27 (07:27) Shotgun #22 T.Johnson Jr. rush right for 4 yards gain to the NIU25 (#10 T.Wise; #15 M.Salopek). | |
| 2-6 | NII 125 | (06:50) Shotgun #2 E.Hampton pass complete short right to #87 L.Bryant caught at NIU35, for 10 yards to the NIU35 (#13 | P9 |
| 20 | 11025 | R.Strader), 1ST DOWN. | 15 |
| 1-10 | NIU35 | (06:15) Shotgun #2 E.Hampton sacked for loss of 5 yards to the NIU30 (#0 S.Frazier). | |
| | | (05:30) Shotgun #2 E.Hampton pass incomplete short right to #19 A.McElroy thrown to NIU37 broken up by #5 L.Evans. | |
| | | (05:27) Shotgun #2 E.Hampton pass incomplete short right to #19 A.McElroy thrown to NIU45 broken up by #5 L.Evans QB | |
| | | hurried by #10 T.Wise. | |
| 4-15 | NIU30 | (05:23) #98 T.Foley punt 52 yards to the MIA18 fair catch by #8 K.Davis at MIA18. | |
| Miemi | | 5 plays, 9 yards, 02:12 | |
| | • • | Irive starts at 05:15 (05:14) Shotgun #3 K.Mozee rush left for 13 yards gain to the MIA31 (#7 J.Hansen), out of bounds, 1ST DOWN. | R14 |
| | | (04:39) Shotgun #3 K.Mozee rush left for 7 yards gain to the MIA38 (#2 J.Byrd). | N14 |
| | | (03:54) Shotgun #5 B.Gabbert sacked for loss of 8 yards to the MIA30 (#8 D.O'Malley). | |
| 3-11 | MIA30 | (03:10) Shotgun #5 B.Gabbert pass complete short right to #1 A.Johnson caught at MIA41, for 13 yards to the MIA43 (#13 | P15 |
| - | | T.Myles; #3 J.Finley), 1ST DOWN. | - |
| | | (02:23) Shotgun #5 B.Gabbert pass incomplete short right to #11 J.Tracy thrown to NIU49. | |
| | | (02:21) Shotgun #5 B.Gabbert sacked for loss of 8 yards to the MIA35 (#9 N.Valcarcel). | |
| 3-18 | MIA35 | (01:39) Shotgun #5 B.Gabbert pass complete short right to #11 J.Tracy caught at MIA35, for 9 yards to the MIA44 (#9 | |
| | | N.Valcarcel; #99 P.Oppong). | |
| 4-9 | MIA44 | (01:03) #35 A.Bevelhimer punt 17 yards to the NIU39, out of bounds at NIU39. | |
| NILLA | rivo eta | rts at 00:58 | |
| | | (00:56) Shotgun #3 T.Rudolph rush right for 11 yards gain to the NIU50 (#96 K.Hilton; #29 S.Walters), 1ST DOWN. | R10 |
| | | (00:34) Shotgun #2 E.Hampton pass complete short right to #19 A.McElroy caught at MIA44, for 9 yards to the MIA41 (#13 | |
| | | R.Strader), out of bounds. | |
| 2-1 | MIA41 | (00:12) Shotgun #21 G.Williams rush middle for 20 yards gain to the MIA21 (#29 S.Walters; #16 E.Blakey), 1ST DOWN. | R11 |
| | | | |
| - | | Time 1st Downs Conversions | |
| | 0.00 | Cooke Usee D D V T 2nd And Duching Dessing Density | ~~ |

| 1 me | | | | ISLD | owns | | Conve | ISIONS | | | |
|------------|-------|-------|---|------|------|---|-------|--------|---------|----------|-----------|
| Summary | Score | Poss | R | Р | Х | Т | 3rd | 4td | Rushing | Passing | Penalties |
| NIU | 0 | 08:24 | 3 | 3 | 0 | 6 | 2-4 | 0-1 | 11-41 | 4-9-0-42 | 0-0 |
| Miami (OH) | 0 | 06:36 | 1 | 1 | 0 | 2 | 1-3 | 0-0 | 7-8 | 2-3-0-22 | 0-0 |





| THIRD QUARTER | | | | | | | | | | NIU | | | | MI | 4 | | |
|------------------------|---------|------|---------|------|-------|-----|------|--|-----------------|--------|------|--------|-----|-------|------|------|--|
| Score | | | | | | | | | | 0 | | | | 0 | | | |
| FIRST DOWNS | | | | | | | | | | 6 | | | | 2 | | | |
| RUSHES-YARDS (NE | T) | | | | | | | | | 11-41 | | | | 7-8 | } | | |
| PASSING YDS (NET) | | | | | | | | | | 42 | | | | 22 | | | |
| Passes Cmp-Att-Int | | | | | | | | | | 4-9-0 | | | | 2-3- | 0 | | |
| TOTAL OFFENSE PL | AYS-YAI | RDS | | | | | | | | 20-83 | | | | 10-3 | 80 | | |
| Fumble Returns-Yards | | | | | | | | | | 0-0 | | | | 0-0 |) | | |
| Punt Returns-Yards | | | | | | | | | | 0-0 | | | | 0-0 |) | | |
| Kickoff Returns-Yards | | | | | | | | | | 0-0 | | | | 0-0 |) | | |
| Interception Returns-Y | ards | | | | | | | | | 0-0 | | | | 0-0 |) | | |
| Punts (Number-Avg) | | | | | | | | | | 1-52.0 | | | | 2-25 | .5 | | |
| Fumbles-Lost | | | | | | | | | | 0-0 | | | | 0-0 |) | | |
| Penalties-Yards | | | | | | | | | | 0-0 | | | | 0-0 |) | | |
| Possession Time | | | | | | | | | | 08:24 | | | | 06:3 | 86 | | |
| Third-Down Conversion | าร | | | | | | | | | 2 of 4 | | | | 1 of | 3 | | |
| Fourth-Down Conversion | ons | | | | | | | | | 0 of 1 | | | | 0 of | 0 | | |
| Red-Zone Scores-Cha | nces | | | | | | | | | 1-1 | | | | 0-0 |) | | |
| | | NIU | J | | | | | | | ľ | MAIN | I (OH) | | | | | |
| Rushing | No. | Gain | Loss | Net | TD | Lg | Avg | | Rushing | No. | Gain | Loss | Net | TD | Lg | Avg | |
| Telly Johnson Jr. | 6 | 24 | 0 | 24 | 0 | 8 | 4.0 | | Keyon Mozee | 4 | 30 | 0 | 30 | 0 | 13 | 7.5 | |
| Gavin Williams | 1 | 20 | 0 | 20 | 0 | 20 | 20.0 | | Brett Gabbert | 3 | 0 | 22 | -22 | 0 | 0 | -7.3 | |
| Trayvon Rudolph | 1 | 11 | 0 | 11 | 0 | 11 | 11.0 | | | | | | | | | | |
| Jaylen Poe | 1 | 0 | 0 | 0 | 0 | 0 | 0.0 | | | | | | | | | | |
| Passing | C-A-I | Y | ds T | ГD | Long | | Sack | | Passing | C-A- | I 1 | Yds | TD | Lon | g | Sack | |
| Ethan Hampton | 3-8-0 | 2 | 29 | 0 | 10 | | 2 | | Brett Gabbert | 2-3-0 |) | 22 | 0 | 13 | | 3 | |
| Trayvon Rudolph | 1-1-0 | 1 | 13 | 0 | 13 | | 0 | | | | | | | | | | |
| Receiving | TAR | No. | Yards | S YA | C T | D | Long | | Receiving | TAR | No. | Yards | s Y | AC | TD | Long | |
| Brock Lampe | 1 | 1 | 13 | 3 | 3 C |) | 13 | | Andre Johnson | 1 | 1 | 13 | | 2 | 0 | 13 | |
| Grayson Barnes 2 1 | | 1 | 10 | 5 | 5 C |) | 10 | | Javon Tracy | 2 | 1 | 9 | | 9 | 0 | 9 | |
| La'Don Bryant | 1 | 1 | 10 | C |) C |) | 10 | | | | | | | | | | |
| Andrew McElroy | 3 | 1 | 9 | 3 | 3 C |) | 9 | | | | | | | | | | |
| Punting | No. | Yds | Avg | Lor | ng li | n20 | тв | | Punting | No. | Yds | Avg | Lo | ng | In20 | тв | |
| Tom Foley | 1 | 52 | 52.0 | 52 | 2 | 1 | 0 | | Alec Bevelhimer | 2 | 51 | 25.5 | 3 | 4 | 0 | 0 | |
| Punt Returns No. | | | Yards | TD | | L | ong | | Punt Returns | No. | | Yards | | TD | L | .ong | |
| Kick Returns | No. | | Yards | | TD L | | _ong | | Kick Returns | No. | | Yards | | TD | | Long | |
| Tackles UA-A | | A | Total 9 | | Sacks | | TFL | | Tackles | UA- | Α | Total | | Sacks | | | |
| Nate Valcarcel | 1-1 | | 2 | | 1.0 | | 1.0 | | Silas Walters | 1-4 | ŀ | 5 | | 0.0 | | 0.0 | |
| Christian Fuhrman | 0-1 | | 1 | | 0.0 | | 0.0 | | Ty Wise | 2-2 | | 4 | | 0.0 | | 0.0 | |
| Demond Taylor | 0-1 | | 1 | | 0.0 | | 0.0 | | Corban Hondru | 0-2 | | 2 | 0.0 | | | 0.0 | |
| Devonte O'Malley | 1-0 | | 1 | | 1.0 | | 1.0 | | Eli Blakey | 0-2 | | | | 0.0 | | | |
| Qtr Time Scoring F | | | | | | | | | | | | | | | | V-H | |





| | | 4th Quarter | |
|-------|----------|---|------|
| | | (15:00) Shotgun #15 J.Holst rush left for 4 yards loss to the MIA25 (#11 C.Suttle). | |
| 2-14 | MIA25 | (14:12) Shotgun #2 E.Hampton pass incomplete short left to #19 A.McElroy thrown to MIA21 PENALTY MIA Roughing The | X12 |
| 1-10 | MIA12 | Passer (#8 B.Ugwu) 13 yards from MIA25 to MIA12, 1ST DOWN. NO PLAY. (14:05) Shotgun #22 T.Johnson Jr. rush left for 9 yards gain to the MIA03 (#16 E.Blakey). | |
| 2-1 | MIA03 | (13:30) Shotgun #22 T.Johnson Jr. rush middle for 0 yards to the MIA03 (#25 M.McCain; #10 T.Wise). | D10 |
| | | (12:48) #2 E.Hampton rush middle for 1 yard gain to the MIA02 (#0 S.Frazier; #52 N.Washington), 1ST DOWN. (12:03) #2 E.Hampton pass incomplete short left to #81 G.Barnes thrown to MIA00. | R13 |
| 2-G | MIA02 | (12:00) #22 T.Johnson Jr. rush left for 2 yards gain to the MIA00 TOUCHDOWN, clock 11:51. | |
| | | PENALTY MIA UNS: Unsportsmanlike Conduct (#8 B.Ugwu) 2 yards from MIA03 to MIA01. NO PLAY. #2 E.Hampton pass attempt failed. | |
| | | NIU 9, Miami (OH) 17. | |
| | | <i>9 plays, 61 yards, 04:07</i> (11:51) #99 A.Bullock kickoff 46 yards to the MIA19 muffed by #50 J.Fuller at MIA19 recovered by MIA #2 D.Downing at | |
| Miami | | MIA14 #2 D.Downing return 22 yards to the MIA36 (#37 J.Rattin). | |
| | | rive starts at 11:44 (11:44) Shotgun #3 K.Mozee rush right for 9 yards gain to the MIA45 (#0 S.Gill-Howard). | |
| 2-1 | MIA45 | (11:02) Shotgun #5 B.Gabbert rush middle for 7 yards gain to the NIU48, End Of Play, 1ST DOWN. | R16 |
| | | (10:13) Shotgun #5 B.Gabbert sacked for loss of 1 yard to the NIU49 (#25 J.Gassaway). (09:27) Shotgun #5 B.Gabbert pass incomplete short left thrown to NIU40 QB hurried by #0 S.Gill-Howard. | |
| | | (09:20) Shotgun #5 B.Gabbert pass complete short middle to #8 K.Davis caught at NIU44, for 9 yards to the NIU40 (#7 | |
| | | J.Hansen; #32 Q.Urwiler). (08:32) Timeout by MIA. | |
| 4-2 | NIU40 | (08:32) #35 A.Bevelhimer punt 31 yards to the NIU09 fair catch by #8 D.Pardridge at NIU09. | |
| NIU d | rive sta | 5 plays, 24 yards, 03:18 rts at 08:26 | |
| 1-10 | NIU09 | (08:26) #2 E.Hampton pass complete short left to #49 B.Lampe caught at NIU15, for 13 yards to the NIU22 (#29 S.Walters; | P14 |
| 1-10 | NIU22 | #16 E.Blakey), 1ST DOWN. (08:01) Shotgun #2 E.Hampton pass complete short left to #19 A.McElroy caught at NIU27, for 9 yards to the NIU31 (#13 R.Strader; #15 M.Salopek). | |
| | | (07:39) Shotgun #2 E.Hampton pass incomplete short right to #81 G.Barnes thrown to NIU35 QB hurried by #23 O.McWood. | |
| 3-1 | NIU31 | (07:35) Shotgun #22 T.Johnson Jr. rush right for 1 yard loss to the NIU30 (#15 M.Salopek; #10 T.Wise). (06:46) Timeout by NIU. | |
| | | (06:46) Shotgun #3 T.Rudolph rush right for 4 yards gain to the NIU34, End Of Play, 1ST DOWN. | R15 |
| | | (06:13) Shotgun #22 T.Johnson Jr. rush right for 3 yards gain to the NIU37 (#16 E.Blakey; #11 C.Suttle). injured on the play. | |
| | | (05:55) Shotgun #2 E.Hampton sacked for loss of 8 yards to the NIU29 (#11 C.Suttle), fumble by #2 E.Hampton recovered by MIA #8 B.Ugwu at NIU29 #8 B.Ugwu return 4 yards to the NIU25, out of bounds at NIU25. 7 plays, 20 yards, 02:40 | |
| | • • | rive starts at 05:46 | |
| | | PENALTY MIA False Start (#77 C.Nank) 5 yards from NIU25 to NIU30. NO PLAY. (05:45) Shotgun #3 K.Mozee rush right for 1 yard gain to the NIU29 (#4 R.Thomas; #9 N.Valcarcel). | |
| 2-14 | NIU29 | (04:58) Shotgun #3 K.Mozee rush middle for 1 yard gain to the NIU28 (#97 R.Williams). | |
| | | (04:12) Shotgun #3 K.Mozee rush left for 17 yards gain to the NIU11 (#2 J.Byrd), out of bounds, 1ST DOWN. (03:23) Shotgun #2 D.Downing rush middle for 1 yard gain to the NIU10 (#9 N.Valcarcel; #0 S.Gill-Howard). | R17 |
| | | (03:21) Timeout by NIU. | |
| 2-9 | NIU10 | (03:15) Shotgun #2 D.Downing rush middle for 3 yards gain to the NIU07 (#0 S.Gill-Howard; #99 P.Oppong). (03:15) Timeout by NIU. | |
| 3-6 | NIU07 | (03:15) Shotgun #2 D.Downing rush middle for 2 yards loss to the NIU09 (#0 S.Gill-Howard). (02:27) Timeout by MIA. | |
| 4-8 | NIU09 | (02:27) #31 D.Dzioban field goal attempt from 27 yards GOOD (H: #35 A.Bevelhimer, LS: #59 H.Powell), clock 02:25. | |
| | | NIU 9, Miami (OH) 20. 7 plays, 16 yards, 03:21 | |
| | | (02:25) #38 K.McLaughlin kickoff 65 yards to the NIU00, Touchback. | |
| | | rts at 02:25 (02:23) No Huddle-Shotgun #15 J.Holst pass complete short left to #21 G.Williams caught at NIU23, for 0 yards to the NIU25 | |
| | | (#13 R.Strader). | |
| 2-10 | NIU25 | (02:02) No Huddle-Shotgun #15 J.Holst pass complete short left to #21 G.Williams caught at NIU28, for 5 yards to the NIU30 (#15 M.Salopek). | |
| o - | | (01:58) Timeout. | D4 0 |
| 3-5 | NIU30 | (01:57) No Huddle-Shotgun #15 J.Holst pass complete short left to #19 A.McElroy caught at NIU36, for 6 yards to the NIU36, out of bounds at NIU36, 1ST DOWN. | P16 |
| 1-10 | NIU36 | (01:54) No Huddle-Shotgun #15 J.Holst pass incomplete short left to #21 G.Williams thrown to NIU38 broken up by #13 R.Strader. | |
| | | (01:50) No Huddle-Shotgun #15 J.Holst rush right for 5 yards gain to the NIU41 (#29 S.Walters), out of bounds. | |
| 3-5 | NIU41 | (01:43) No Huddle-Shotgun #15 J.Holst pass complete short right to #19 A.McElroy caught at NIU47, for 9 yards to the NIU50 (#12 C.Hondru), out of bounds, 1ST DOWN. | P17 |
| 1-10 | NIU50 | (01:37) No Huddle-Shotgun #15 J.Holst pass incomplete short left to #19 A.McElroy thrown to MIA46 QB hurried by #20 A.Trick. | |
| 2-10 | NIU50 | (01:31) No Huddle-Shotgun #15 J.Holst pass complete short right to #0 C.Thompson caught at MIA42, for 8 yards to the MIA42 (#13 R.Strader). | |
| 3-2 | MIA42 | (00:59) No Huddle-Shotgun #15 J.Holst pass complete short right to #21 G.Williams caught at MIA40, for 3 yards to the MIA39 (#15 M.Salopek), 1ST DOWN. | P18 |
| | | (00:48) No Huddle-Shotgun #15 J.Holst rush middle for 14 yards gain to the MIA25 (#15 M.Salopek), 1ST DOWN. | R19 |
| 1-10 | WIIA25 | (00:26) No Huddle NIU pass incomplete short middle thrown to MIA26. | |
| | | | |

POWERED BY **Senius sports**



2-10 MIA25 (00:20) #92 K.Woodill field goal attempt from 42 yards NO GOOD blocked by #11 C.Suttle (H: #81 G.Barnes, LS: #91 I.Hatfield), clock 00:17 recovered by MIA #13 R.Strader at NIU39 #13 R.Strader return 3 yards to the NIU36 (#88 R.Taylor Jr.).

12 plays, 50 yards, 02:08

Miami (OH) drive starts at 00:17

1-10 NIU36 (00:17) Kneel down by Miami (OH) at NIU37 for loss of 1 yard. 1 plays, -1 yards, 00:17

| | | Time | | 1st D | owns | | Conve | rsions | | | |
|------------|-------|-------|---|-------|------|---|-------|--------|---------|-----------|-----------|
| Summary | Score | Poss | R | Р | Х | Т | 3rd | 4td | Rushing | Passing | Penalties |
| NIU | 6 | 07:57 | 3 | 4 | 1 | 8 | 4-5 | 1-1 | 11-25 | 8-13-0-53 | 0-0 |
| Miami (OH) | 3 | 07:03 | 2 | 0 | 0 | 2 | 1-3 | 0-0 | 10-35 | 1-2-0-9 | 3-20 |





6-3

| FOURTH QUARTER | | | | | | | | | NIU | | | | MIA | L L | |
|---|------------|----------|------------|-----|------------|-----|------------|------------------------------|--------|--------|------------------|------|------------|------|------------|
| Score | | | | | | | | | 6 | | | | 3 | | |
| FIRST DOWNS | | | | | | | | | 8 | | | | 2 | | |
| RUSHES-YARDS (NET | Г) | | | | | | | | 11-25 | | | | 10-3 | 5 | |
| PASSING YDS (NET) | | | | | | | | | 53 | | | | 9 | | |
| Passes Cmp-Att-Int | | | | | | | | | 8-13-0 | | | | 1-2-(|) | |
| TOTAL OFFENSE PL | AYS-YAF | RDS | | | | | | | 24-78 | | | | 12-4 | 4 | |
| Fumble Returns-Yards | | | | | | | | | 0-0 | | | | 1-4 | | |
| Punt Returns-Yards | | | | | | | | | 0-0 | | | | 0-0 | | |
| Kickoff Returns-Yards | | | | | | | | | 0-0 | | | | 1-17 | , | |
| Interception Returns-Ya | ards | | | | | | | | 0-0 | | | | 0-0 | | |
| Punts (Number-Avg) | | | | | | | | | 0-0.0 | | | | 1-31. | 0 | |
| Fumbles-Lost | | | | | | | | | 1-1 | | | | 1-0 | | |
| Penalties-Yards | | | | | | | | | 0-0 | | | | 3-20 |) | |
| Possession Time | | | | | | | | | 07:57 | | | | 07:0 | 3 | |
| Third-Down Conversion | IS | | | | | | | | 4 of 5 | | | | 1 of | 3 | |
| Fourth-Down Conversion | ons | | | | | | | | 1 of 1 | | | | 0 of | 0 | |
| Red-Zone Scores-Char | ices | | | | | | | | 0-0 | | | | 1-1 | | |
| | | NIU | J | | | | | | 1 | МІАМІ | (OH) | | | | |
| Rushing | No. | Gain | Loss | Net | TD | Lg | Avg | Rushing | No. | Gain | Loss | Net | TD | Lg | Av |
| Josh Holst | 3 | 19 | 4 | 15 | 0 | 14 | 5.0 | Keyon Mozee | 4 | 28 | 0 | 28 | 0 | 17 | 7. |
| Telly Johnson Jr. | 5 | 14 | 1 | 13 | 1 | 9 | 2.6 | Brett Gabbert | 2 | 7 | 1 | 6 | 0 | 7 | 3. |
| Trayvon Rudolph | 1 | 4 | 0 | 4 | 0 4 | | 4.0 | Dylan Downing | 3 | 4 | 2 | 2 | 0 | 3 | 0. |
| Ethan Hampton | 2 | 1 | 8 | -7 | 0 | 1 | -3.5 | TEAM | 1 | 0 | 1 | -1 | 0 | 0 | -1. |
| Passing | C-A-I | Y | Yds TD | | D Long | | Sack | Passing | C-A- | I Y | ′ds [·] | ГD | Long | g | Sack |
| Josh Holst | 6-8-0 | 6-8-0 31 | | 0 9 | | | 0 | Brett Gabbert | 1-2-0 | | 9 0 9 | | 9 | 9 | |
| Ethan Hampton 2-4-0 | | 2 | 22 | 0 | 13 | | 1 | | | | | | | | |
| Receiving | TAR | No. | Yards | YA | ст | D | Long | Receiving | TAR | No. | Yards | S YA | AC | TD | Long |
| Andrew McElroy | 4 | 3 | 24 | 7 | ' (| 0 | 9 | Kevin Davis | 1 | 1 | 9 | 2 | 1 | 0 | 9 |
| Gavin Williams | 4 | 3 | 8 | 5 | i (| 0 | 5 | | | | | | | | |
| Brock Lampe | 1 | 1 | 13 | 7 | ' (| 0 | 13 | | | | | | | | |
| Cam Thompson | 1 | 1 | 8 | 0 |) (| 0 | 8 | | | | | | | | |
| Punting | No. | Yds | Avg | Lon | ig l | n20 | тв | Punting | No. | Yds | Avg | Lor | ng | In20 | TE |
| | | | | | | | | Alec Bevelhimer | 1 | 31 | 31.0 | 31 | 1 | 1 | 0 |
| Punt Returns | No. | | Yards | ٦ | ٢D | L | ong | Punt Returns | No. | | Yards | | TD | L | .ong |
| Kick Returns | No. | | Yards | ٦ | ٢D | L | ong | Kick Returns | No. | | Yards | | TD | L | .ong |
| | | | | | | | - | Jayden Fuller | 1 | | -5 | | 0 | | 0 |
| | | | | | | | | Dylan Downing | 0 | | 22 | | 0 | | 22 |
| | | | | | | TFL | | Tackles | UA | A | Total | | | | |
| Tackles | UA-A | 1 | Total | S | Sacks | | | | 3-2 | | | | | | |
| | | | Total 4 | S | | | 1.0 | Matt Salopek | 3-2 | 2 | 5 | | | | 0.5 |
| Skyler Gill-Howard | 2-2 | | | 9 | 0.0 | | 1.0 | Matt Salopek Corey Suttle | | | 5 3 | | 0.0 | | 0.5 2.0 |
| Skyler Gill-Howard Nate Valcarcel | 2-2 0-2 | | 4 2 | ę | 0.0 0.0 | | 1.0 0.0 | Corey Suttle | 2-1 | 1 | 3 | | 0.0 1.0 | | 2.0 |
| Tackles Skyler Gill-Howard Nate Valcarcel Jake Gassaway JaVaughn Byrd | 2-2 | | 4 | 5 | 0.0 | | 1.0 | | | 1 2 | | | 0.0 | | |

4th 02:25 MIA - #31 D.Dzioban 27 yd FG, 7-16, 03:21

